How do Disciples financially support the Christian Church in Oregon and SW Idaho in our common mission?

Congregations:

Disciples Mission Fund in church budgetDesignated Regional givingPromoting Christmas offeringSharing a percentage of bequest giftsGiving a gift to the Oregon Disciple Foundation to increase our investments

Individuals:

Annual fund giftsChristmas offeringCapital giftsOn-line givingRemembering the Regional Church or the Oregon Disciple Foundation in your will

Congregations who have given designated gifts to the Regional Church in 2014-15

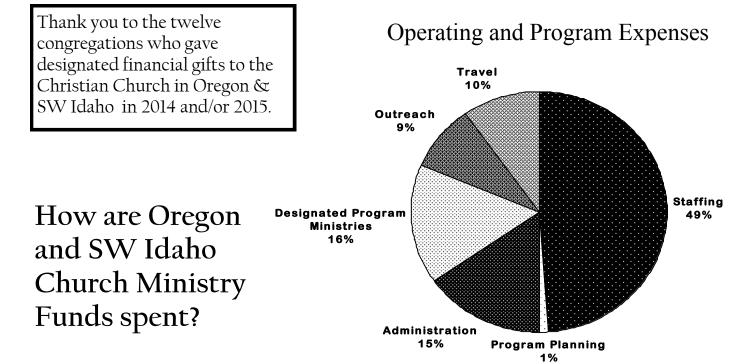
2014

Total	\$23,052.23
Hood River Valley	<u>150.00</u>
Keizer	728.31
John Day	845.18
Medford	1,200.00
Forest Grove	2,286.84
Lynchwood	3,955.19
Nampa First	5,220.00
Salem First	\$8,666.71

2015

Total

\$22,089.48



2014 34 of 44 congregations

2014 34 of 44 cong	regations	Disciples	$\mathbf{\times}$
Salem First	\$45,518.45	Mission	
Murray Hills	27,222.30	Fund Give	rs
Hood River	19,818.11		
Northwood	17,042.32	2015 30 of 45 cong	regations
Portland First	16,099.12	Salem First	\$50,544.39
Eugene First	14,429.96	Hood River	20,649.53
Red Rock Boise	12,498.00	Eugene First	16,125.00
Keizer	10,924.70	Portland First	14,186.67
Nampa	10,452.00	Keizer	13,716.75
Pendleton	9,972.21	Northwood	13,452.61
La Grande	9,900.00	Red Rock Boise	12,386.00
Forest Grove	9,005.48	Murray Hills	11,080.91
Junction City	7,167.67	Nampa	10,822.75
Albany	6,447.75	Pendleton	10,449.29
Grants Pass	6,200.00	La Grande	9,000.00
Silverton	5,352.00	Albany	7,370.00
Lynchwood	4,055.19	Junction City	6,556.42
Homedale	2,825.63	Grants Pass	6,200.00
Ontario	2,192.90	Silverton	4,906.00
Lebanon	2,178.13	Lynchwood	4,342.99
Springfield	1,850.00	Homedale	2,092.43
North Bend	1,719.96	Ontario	1,539.00
Burley	1,492.08	North Bend	1,385.69
New Hope	1,200.00	Corvallis	1,304.00
The View	1,100.00	The View	1,257.50
John Day	845.19	New Hope	1,100.00
Ione	794.00	Springfield	1,000.00
Corvallis	776.34	Lebanon	941.51
Mountain Home	660.00	Ione	939.25
Allison Park	546.00	Allison Park	931.00
Treasure Valley	250.00	Burley	872.55
Twin Oaks	200.00	John Day	776.14
Parkview	105.00	Mountain Home	760.00
Midway	88.00	Parkview	42.00
Misc.	<u>1,048.00</u>	Misc.	<u>778.83</u>

Total

Special Day Offerings

2014		<i>Easter</i> offering
Reconciliation	\$ 8,903.64	is given to the
Easter	14,051.14	global mission
Pentecost	7,285.42	and domestic
Thanksgiving	8,289.70	mission arms of
		our church.



2015

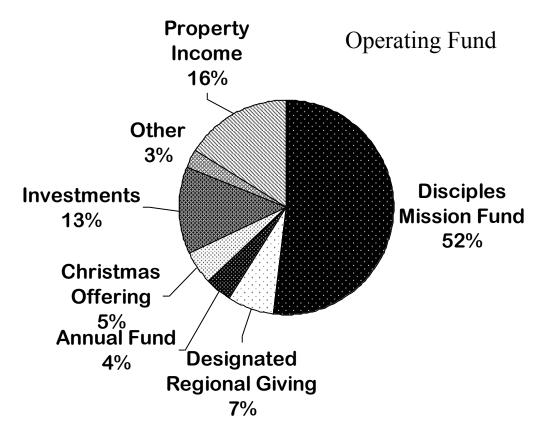
Reconciliation	\$ 8,481.14
Easter	11,174.43
Pentecost	8,291.49
Thanksgiving	8,401.00

Pentecost offering is given to support new congregations in training leaders and beginning their ministries. 50% of these gifts remain in our regional church supporting new congregation starts here.

Reconciliation is the fund for programs and projects moving the church and community toward racial justice. 50% of these gifts remain in our Regional Church for racial justice ministries.

Thanksgiving offering is used to support our colleges and seminaries as they train leaders for the church and the world.

How is the Regional Church Funded?

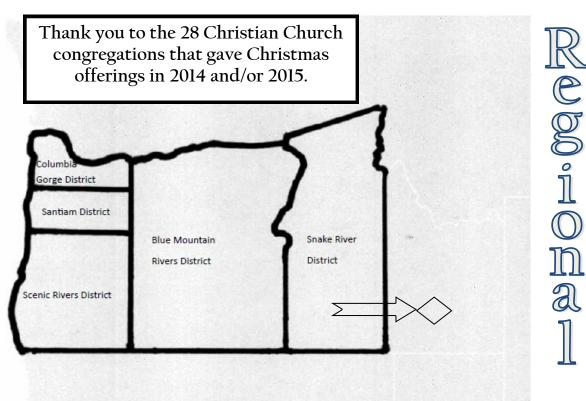


Christmas Offering 2014-15

2014		2015	
Murray Hills	5,010.74	Murray Hills	3,561.92
Lynchwood	1,807.30	Salem	2,416.00
Nampa	1,294.00	Eugene First	2,363.20
Salem First	988.00	Parkview	1,687.00
Portland First	910.00	Silverton	1,357.00
Pendleton	684.00	Pendleton	901.14
Eugene First	547.00	Red Rock	804.00
Silverton	545.00	Lynchwood	755.00
Hood River Valley	540.00	Hood River	471.00
La Grande	447.00	Albany	425.00
Medford	406.50	Medford	413.00
Albany	345.00	LaGrande	297.00
Springfield	252.00	Corvallis	265.00
Parkview	226.00	Junction City	240.00
The View	200.00	Portland First	228.00
Ione	177.00	Burley	200.00
Treasure Valley Caldwell	137.00	New Hope	200.00
Trees of Righteousness	100.00	Homedale	110.00
Corvallis	100.00	Lebanon	95.00
New Hope	100.00	Keizer	61.00
Mountain Home	90.12	Trees of Righteousness	50.00
Keizer	88.00	Mountain Home	<u>47.50</u>
Glenwood	81.30		
Midway	26.00		
Lebanon	<u>20.00</u>		
Total	\$ 15,121.96	Total	\$16,947.76

25 of 44 congregations participating

22 of 45 congregations participating



Districts